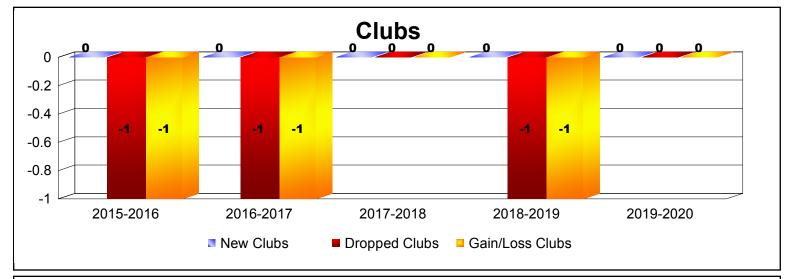
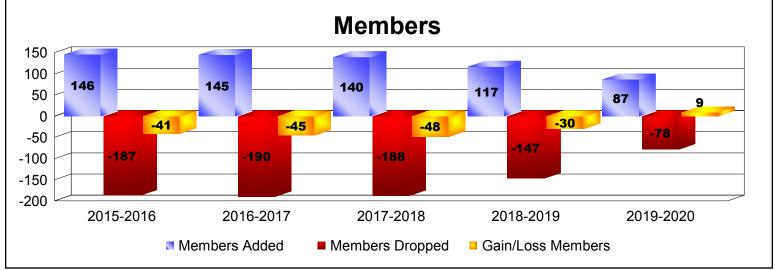
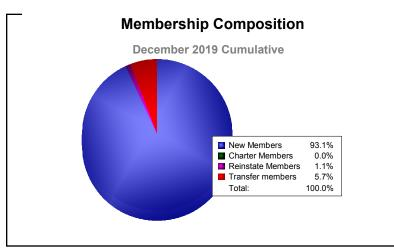
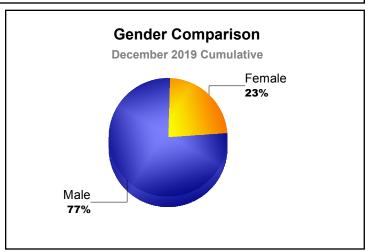
District 27 E2 As of December 2019 Cumulative

Year	New Clubs	Dropped Clubs	Gain/ Loss Clubs	New Members	Charter Members	Reinstate Members	Transfer Members	Total Member Added	Total Members Dropped	Gain/ Loss Members
2015-2016	0	-1	-1	137	0	7	2	146	-187	-41
2016-2017	0	-1	-1	135	0	3	7	145	-190	-45
2017-2018	0	0	0	115	2	19	4	140	-188	-48
2018-2019	0	-1	-1	108	0	7	2	117	-147	-30
2019-2020	0	0	0	81	0	1	5	87	-78	9
Average	0	-1	-1	115	0	7	4	127	-158	-31









MBR0065 Page 1 of 1 1/6/2020 4:31:51AM